# Creating innovative ecosystem for the social welfare - Estonian case

Rait Kuuse 2018

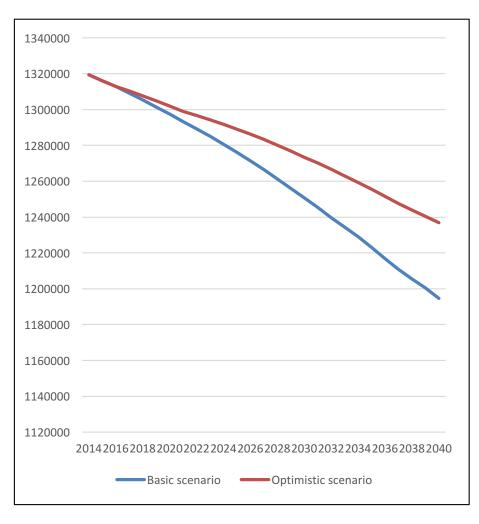
#### **Presentation**

• Social policy –main characteristics

Challenges and opportunities

Empowering innovation

## Population projection



Based on 2012 population

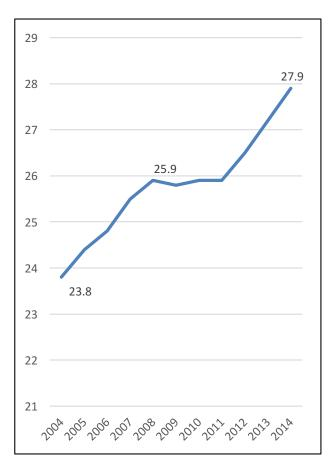
Total fertility rate increases to 1,8 by 2040

Mortality decreases

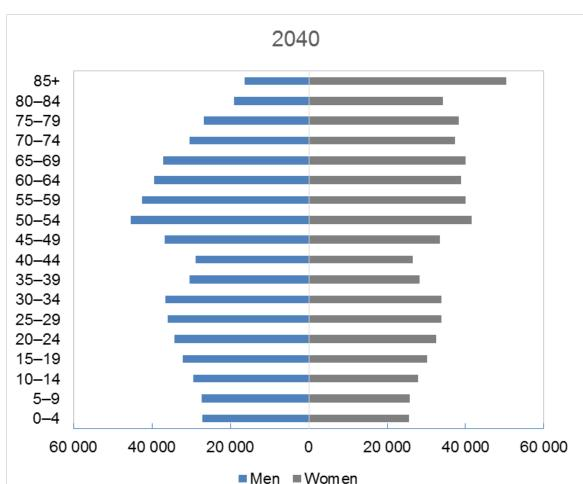
Life expectancy increases to 83,7 for women and 78,2 for men by 2040.

Net migration rate continues its current trend (basic scenario) or increases to 0 from 2021-2040 (optimistic scenario).

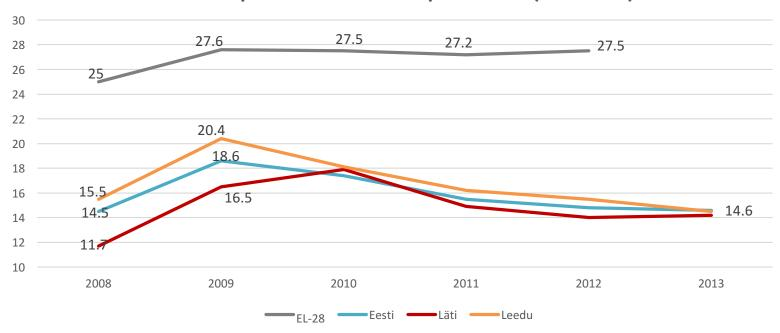
#### Old-age dependency ratio



Number of people aged 65+ for 100 work-aged (15-64) people

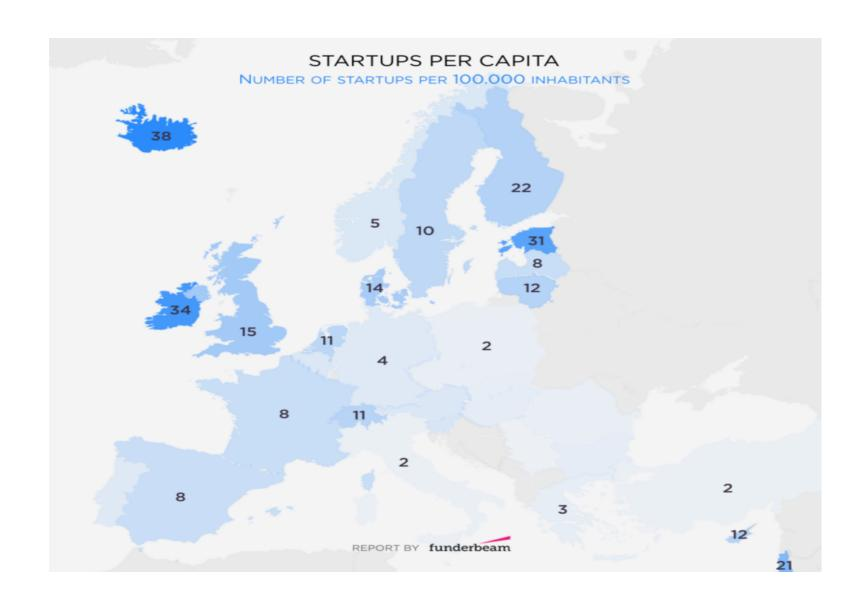


#### **Expenditure on social protection (% of GDP)**

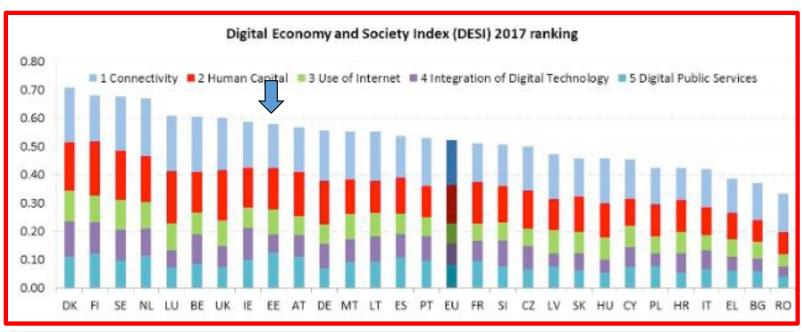


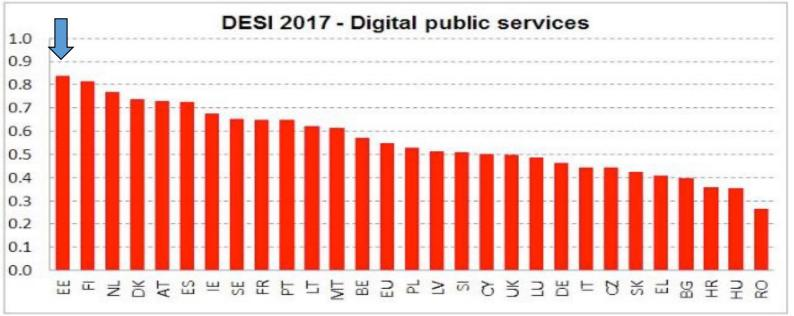
Source: Eurostat

# Estonia is third in Europe regarding the highest number of startups per capita



# Estonia ranks well in Digital Economy and Society Index (DESI) 2017





#### The directions of social welfare

Best social protection is employment...

Benefits and services have to be combined

Deinstitutionalisation

Accessibility and availability of support and services

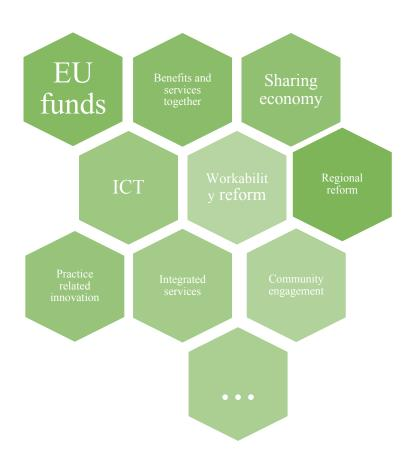
Accessibility in general

#### The directions of social welfare

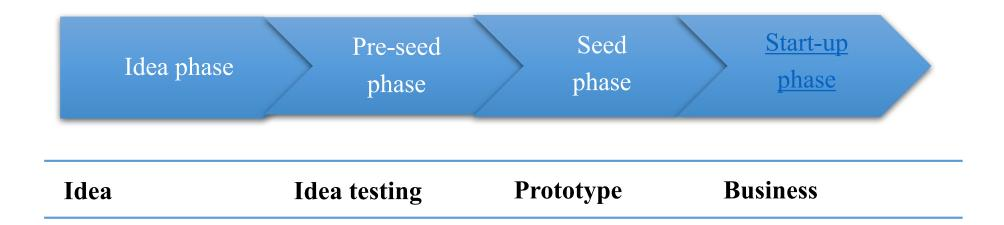
#### **Challenges**



### **Opportunitie s**



#### State policy towards innovative ecosystem



#### Some examples so far...

- Helpific <a href="https://helpific.com/en/">https://helpific.com/en/</a>
- Caremate <a href="https://www.caremate.ee/">https://www.caremate.ee/</a>
- Sentab <a href="https://www.sentab.com/">https://www.sentab.com/</a>
- TempID <a href="http://tempid.ee/">http://tempid.ee/</a>

• + State initiated pilot projects ...

#### Challenges

✓ Systems set-up (standards, budgets etc)

✓ Capacity of stakeholders

✓ Commitment across silos

✓ Mind-set

✓ Funding



## Thank you!

Rait Kuuse asm.ee